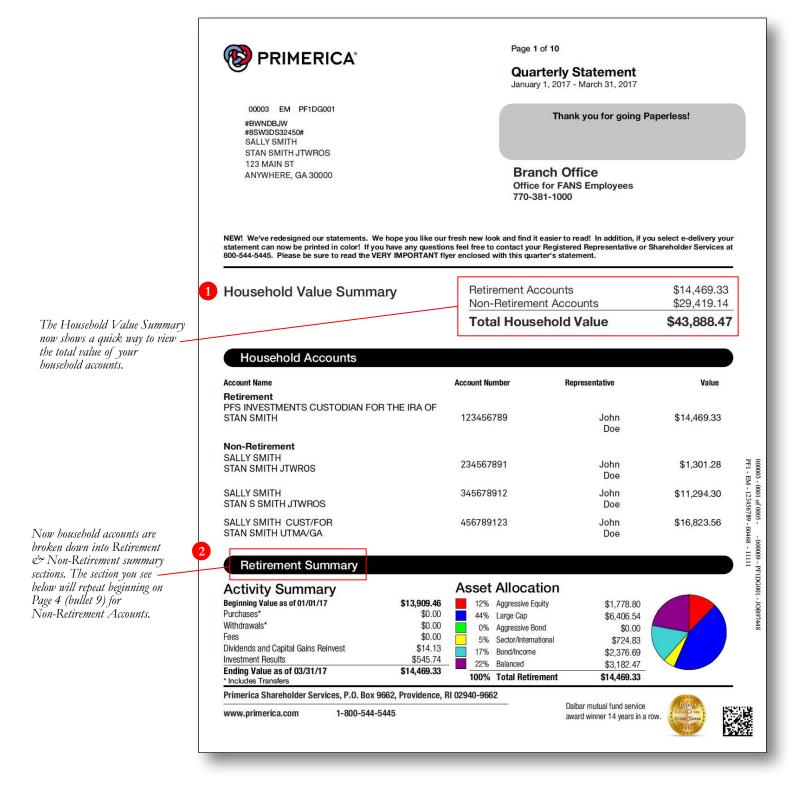
New Statement Overview - NEW!

We have redesigned our statements with new features and enhancements. Displayed below is a sample of the new statement.

We hope you like the fresh new look and find it easier to read. If you have any questions regarding the new statement, please contact Shareholder Services at 800-544-5445 between 8a.m. and 8p.m. ET to speak to a Customer Service Representative.

Market conditions have a direct relationship on your account value. Please contact your representative to discuss your account. To find your representative's contact information, log in to your account and click on the Contact Info link. You can research funds by clicking on the Fund Information link. Please click on Shareholder's Quick Reference Guide for additional account information.



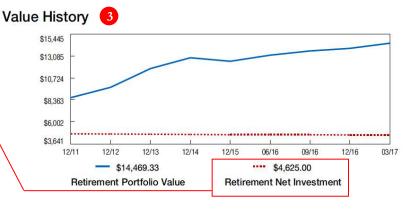


Page 2 of 10

Quarterly Statement

January 1, 2017 - March 31, 2017

The Net Investment is the total amount you put in minus the total amount you withdrew. For those shareholders who held shares in their account(s) prior to those account(s) converting to Primerica, activity prior to conversion may not be reflected in your Net Investment and/or Portfolio Value accounts.



This graph compares the market value of your retirement portfolio as of 03/31/2017 to the net amount invested for the most recent four quarters and five year-ends (if applicable). Net investment is the total amount you put in minus the total amount you withdrew. Please note, for those shareholders who held shares in their account(s) prior to those account(s) converting to Primerica, activity prior to conversion may not be reflected in your Net Investment and/or Portfolio Value amounts.

Year-To-Date Retirement Contributions Summary

4

	2016 Tax Year	2017 Tax Year		Employer	Transfer
Account Number/Name	Contributions	Contributions	Rollover	Contributions	of Assets
123456789					
PFS INVESTMENTS CUSTODIAN FOR THE IRA OF					
STAN SMITH	\$0.00	\$0.00	\$0.00	\$0.00	\$0.00

Beneficiary Information

It is important to check annually and make sure that your beneficiary information on your account is accurate and up to date. As an account holder, have you recently experienced death, divorce, marriage, birth or any other life changing events that would require you to update your beneficiary information? If so, please call our Customer Service Center at the number provided above or log into your account at www.shareholder.primerica.com.

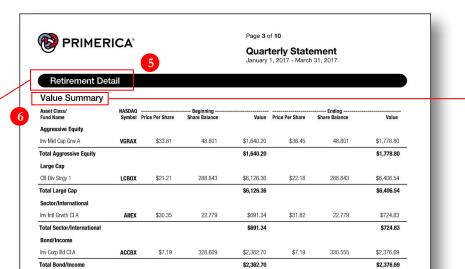
Retirement Detail

Account Number 123456789 Representative John Doe Value \$14,469.33

PFS INVESTMENTS CUSTODIAN FOR THE IRA OF

STAN SMITH

Now a quick glance at contributions for all retirement accounts



292.506

Withdrawals & Fees*

\$0.00

\$0.00

\$0.00

\$0.00

\$0.00

\$0.00

ACEIX

Quarter-To-Date Activity Summary By Fund

\$0.00

\$0.00

\$0.00

\$0.00

\$0.00

\$3,088.86

\$3,088.86

\$14.13

\$0.00

\$0.00

\$0.00

\$0.00

\$14.13

\$10.88

\$0.00

\$0.00

\$0.00

\$0.00

\$0.00

\$0.00

292.506

-\$0.14

\$93.61

\$33.49

\$280.18

\$138.60

\$545.74

\$3,182.47

\$3,182.47

Ending Value

\$2,376,69

\$3,182.47

\$724.83

\$6,406.54

\$1,778.80

\$14,469.33

This next section

will repeat for each

retirement account

Balanced Inv Eq & Inc Cl A

Total Balanced

Invesco Corporate Bond Class A / ACCBX

\$2,362.70 Invesco Equity and Income Class A / ACEIX \$3,088.86

Invesco International Growth Fund - Cl A / AllEX \$691.34

ClearBridge Dividend Strategy Class 1 / LCBOX \$6,126.36

> \$1,640.20 \$13,909.46

Invesco Mid Cap Growth Class A / VGRAX

in the household.

This section shows the share balance at the start and end of quarter for each fund (ordered by asset class of fund).

This section shows the transaction/activity summary of each fund. **NOTE:** Transfers between funds are shown under "EXCHANGES" now.

This section shows the complete transaction detail per fund.

y PF	RIMERICA®		Quarterly Statement				
	(8	January	/ 1, 2017 - Mar	rch 31, 2017		
Transac	tion Detail By Fund						
Retire	ment Detail						
Account Nur	mber	123456789		(Continued)			
Invesco Co	orporate Bond Class A	ACCBX					
Transaction Date	Transaction Description		Dollar Amount	Share Price	Shares This Transaction	Share Balance	
01/01/17	Beginning Value					328.609	
01/31/17	Income Dividend Reinvestment		\$7.13	\$7.22	0.988	329.597	
02/28/17	Income Dividend Reinvestment		\$7.00	\$7.31	0.958	330.555	
03/31/17	Ending Value		\$2,376.69	\$7.19	330.555	330.555	
Invesco Ec	quity and Income Class A	ACEIX					
Transaction Date	Transaction Description		Dollar Amount	Share Price	Shares This Transaction	Share Balance	
01/01/17	Beginning Value					292.506	
	NO ACTIVITY FOR THIS REPORTING P	ERIOD					
03/31/17	Ending Value		\$3,182.47	\$10.88	292.506	292.506	
	ternational Growth Fund - Cl	A AIIEX					
Transaction Date	Transaction Description		Dollar Amount	Share Price	Shares This Transaction	Share Balance	
01/01/17	Beginning Value NO ACTIVITY FOR THIS REPORTING P	DEDIOD				22.779	
03/31/17	Ending Value	Liliob	\$724.83	\$31.82	22.779	22.779	
OlageBridge	e Dividend Strategy Class 1	LCBOX					
Transaction	Transaction	LUBUX	Dollar	Share	Shares This	Share	
Date	Description		Amount	Price	Transaction	Balance	
01/01/17	Beginning Value NO ACTIVITY FOR THIS REPORTING P	DEDIOD				288.843	
03/31/17	Ending Value	ENIOD	\$6,406,54	\$22.18	288.843	288.843	
03/31/17	Ending value		30,400.34	322.16	200.043	200.0-0	
	id Cap Growth Class A	VGRAX		-			
Transaction Date	Transaction Description		Dollar Amount	Share Price	Shares This Transaction	Share Balance	
01/01/17	Beginning Value NO ACTIVITY FOR THIS REPORTING P	DEDIOD				48.801	
00 (04 (4.7		ENIOD	61 770 00	600 AE	49 904	40 004	
03/31/17	Ending Value		\$1,778.80	\$36.45	48.801	48.801	

The Net Investment is the total amount you put in minus the total amount you withdrew. For those shareholders who held shares in their account(s) prior to those account(s) converting to Primerica, activity prior to conversion may not be reflected in your Net Investment and/or Portfolio Value accounts.

9

Non-Retirement Detail Account Number 234567891 Representative John Doe Value \$1,301.28 SALLY SMITH STAN SMITH JTWROS



000003 - 0003 of 0005 - - 000011 - PFIDG001 - JOB97448
PF1 - EM - 123456789 - 00468 - 11111

This section shows the share balance at the start and end of quarter for each fund (ordered by asset class of fund).



Page 6 of 10

Quarterly Statement

January 1, 2017 - March 31, 2017

Non-Retirement Detail

Value Summary

			Beginning			Ending		Cost
Asset Class/ Fund Name	NASDAQ Symbol	Price Per Share	Share Balance	Value	Price Per Share	Share Balance	Value	Basis Method*
Aggressive Equity								
CB Md Cp A	SBMAX	\$31.64	37.936	\$1,200.30	\$33.05	39.373	\$1,301.28	ACSC
Total Aggressive Equity		12		\$1,200.30			\$1,301.28	

* Cost basis reporting methods are as follows:

HILLI — Hignest Cost Long Term In, First Out 1 HIS1 — Hignest Cost Short Term In, First Out 1 LOPO — Lowest Cost In, First Out 1 LIST — Lowest Cost Short Term In, First Out 1 SLDM — Specific Lot Depletion Method 1

11

Quarter-To-Date Activity Summary By Fund



Fund Name	/ NASDAQ Symbol Beginning Value	Purchases*	Withdrawals & Fees*	Dividends & Capital Gains†	Exchanges	Investment Results	Ending Value
ClearBridge	e Mid Cap Class A / SBMA	X					
	\$1,200.30	\$50.00	\$0.00	\$0.00	\$0.00	\$50.98	\$1,301.28
Total	\$1,200,30	\$50.00	\$0.00	\$0.00	\$0.00	\$50.98	\$1,301,28

* Includes Transfers † Reinvest Only

15

12

Transaction Detail By Fund

ClearBridge Mid Cap Class A

SBMAX

Transaction Date	Transaction Description	Dollar Amount	Share Price	Shares This Transaction	Share Balance
01/01/17	Beginning Value				37.936
01/17/17	Systematic Purchase Sales Charge Rate 5.81%	\$25.00 \$1.45	\$34.13	0.732	38.668
02/16/17	Systematic Purchase Sales Charge Rate 5.78%	\$25.00 \$1.45	\$35.45	0.705	39.373
03/31/17	Ending Value	\$1,301.28	\$33.05	39.373	39.373

Non-Retirement Detail

Account Number 345678912 Representative John Doe Value \$11,294.30

SALLY SMITH STAN S SMITH JTWROS

This section shows the transaction/ activity summary of each fund.

Now include Cost Basis

reporting.

NOTE: Transfers between funds are shown under "EXCHANGES" now.

This section shows the complete transaction detail per fund.

Value Summary

			Beginning			Ending		Cost
Asset Class/ Fund Name	NASDAQ Symbol	Price Per Share	Share Balance	Value	Price Per Share	Share Balance	Value	Basis Method*
Bond/Income								
WA Govt Reserves A2	SMTXX	\$1.00	10,543.730	\$10,543.73	\$1.00	11,294.300	\$11,294.30	ACSC
Total Bond/Income				\$10,543.73			\$11,294.30	

* Cost basis reporting methods are as follows:

ACSC – Average Cost Single Category | IFFO – First In, First Out | IHFO – Highest Cost In, First Out | IHFO – Highest Cost Short Term In, First Out | ILOFO – Lowest Cost In, First Out | ILUT – Lowest Cost Long Term In, First Out | ILST – Lowest Cost Short Term In, First Out | ISDM – Specific Lot Depletion Method | I LIFO - Last In, First Out

Quarter-To-Date Activity Summary By Fund

Fund Name	/ NASDAQ Symbol Beginning Value	Purchases*	Withdrawals & Fees*	Dividends & Capital Gains†	Exchanges	Investment Results	Ending Value
Western As	set Government Reserves	A2 / SMTXX					
	\$10,543.73	\$750.00	\$0.00	\$0.57	\$0.00	\$0.00	\$11,294.30
Total	\$10.543.73	\$750.00	\$0.00	\$0.57	\$0.00	\$0.00	\$11,294,30

* Includes Transfers † Reinvest Only

Transaction Detail By Fund

Western Asset Government Reserves A2 SMTXX

Transaction Date	Transaction Description	Dollar Amount	Share Price	Shares This Transaction	Share Balance
01/01/17	Beginning Value				10,543.730
01/03/17	Systematic Purchase	\$150.00	\$1.00	150.000	10,693.730
01/17/17	Systematic Purchase	\$150.00	\$1.00	150.000	10,843.730
01/31/17	Income Dividend Reinvestment	\$0.29	\$1.00	0.290	10,844.020
02/02/17	Systematic Purchase	\$150.00	\$1.00	150.000	10,994.020
02/16/17	Systematic Purchase	\$150.00	\$1.00	150.000	11,144.020
02/28/17	Income Dividend Reinvestment	\$0.28	\$1.00	0.280	11,144.300
03/02/17	Systematic Purchase	\$150.00	\$1.00	150.000	11,294.300
03/31/17	Ending Value	\$11,294.30	\$1.00	11,294.300	11,294.300

Non-Retirement Detail

456789123 John Doe Representative

\$16,823.56

SALLY SMITH CUST/FOR SAM SMITH UTMA/GA





Quarterly Statement January 1, 2017 - March 31, 2017

Value Summary								
Assel Class/ Fund Name	NASDAQ Symbol	Price Per Share	Beginning Stare Balanze	₹************************************	Prize Per Share	Enting Stare Balance	Vallet	Cost Basis Method
Aggressive Equity								
Inv Mid Cap Grw A	VORAX	\$33.61	263,454	\$8,864.69	\$36.46	267.486	\$9,749.86	ACSC
Total Aggressive Equity				\$8,854.69			\$9,749.86	
Large Cap								
CB AG Q A	SHRAX	\$188.92	33.868	\$6,398.34	\$205.99	34,340	\$7,073.70	AC90
Total Large Cap				\$6,398.34			\$7,073.70	

I USO - Last In, First Out

Quarter-To-Date Activity Summary By Fund

Fund Num	e /NASDAQ Symbol Beginning Value	Purchases*	Wilhdrawals & Fees*	Dividends & Capital Gairs†	Extrarges	Investment Results	Ending Value
Clear8ndg	ge Aggressive Growth Class	A /SHRAX					
CHICAGO.	\$6,398.34	\$100,00	\$0.00	\$0.00	\$0.00	\$575.36	\$7,073.70
Invesco N	nd Cap Growth Class A / VG	SRACE					
	\$8,854.69	\$150,00	\$0.00	\$0.00	\$0.00	\$745.17	\$9,749.86
Total	\$15.253.03	\$250.00	\$0.00	\$0.00	\$0.00	\$1,320.53	\$16.823.56

Transaction Detail By Fund

ClearBridge Aggressive Growth Class A SHRAX

Transaction Date	Transaction Description	Dollar Amount	Share Price	Shares This Transaction	Stare Balance
01/01/17	Segming Value				33,868
01/17/17	Systematro Purchase Sales Change Rate 5 5/3%	\$60.00 \$2.96	\$205.37	0.243	34.111
02/16/17	Systematro Purchase Sales Charge Rate 5.88%	\$50.00 \$2.53	\$218.09	0.229	34,340
03/31/17	Ending Value	\$7,073.70	\$205.99	34.340	34,340

Quarterly Statement

\$36.45

267.486

267.486

January 1, 2017 - March 31, 2017

Non-	Potiroma	ent Detail
NOII-	netilellie	ciil Delaii

Sales Charge Rate 5.47%

Ending Value

456789123 Account Number (Continued) Invesco Mid Cap Growth Class A VGRAX Transaction Transaction Description Dollar Shares This Transaction Share 01/01/17 Beginning Value 263.454 01/03/17 Systematic Purchase \$50.00 \$35.90 1.393 264.847 Sales Charge Rate 5.47% \$2.74 02/02/17 Systematic Purchase \$50.00 \$37.25 1.342 266,189 Sales Charge Rate 5.52% \$2.76 03/02/17 \$50.00 \$38.56 1.297 267.486 Systematic Purchase

\$2.74

\$9,749.86

Disclosures

03/31/17

You may be eligible for breakpoint discounts based on the size of your purchase, current holdings or future purchases. The sales charge you paid may differ slightly from the rate stated in the Prospectus due to rounding calculations. Please refer to the Prospectus, Statement of Additional Information or contact your representative for further information.

PFSI collects mutual fund support fees, or what have come to be called revenue sharing payments, from many of the fund families we offer to the public. These revenue sharing payments are in addition to the fees and expenses disclosed in a fund's prospectus. These payments are not paid from the fund's assets but are paid out of the investment adviser's assets. Neither our representatives nor their supervisors receive any additional compensation as a result of these payments. For additional information and a list of participating fund families, please go to www.shareholder.primerica.com and click on 'Revenue Sharing', or call 1-800-544-5445.

IMPORTANT NEWS! Many states are beginning to enforce abandoned property laws against investment accounts. As an investor, this means if you do not access your account, at least annually, your account can be escheated or sent to the state due to no activities. A simple account checkup such as updating your account information, accessing your account online, using our automated phone system, or speaking to a customer service representative will assist in making sure your account doesn't get classified as abandoned property and escheated to the state. For additional information, please contact PSS Client Services at 1-800-544-5445 to speak to a Customer Service Representative. We appreciate your business!

000003 - 0005 of 0005 - - - 000013 - PFIDG001 - PFI - EM - 123456789 - 00468 - 11111



Year End Statements will display customer profile and investment objective information. PRIMERICA

Page 10 of 10

Quarterly Statement January 1, 2017 - March 31, 2017

This Page Intentionally Left Blank